

# CHARTER CONTROLOGIES OF CONTROLOGIES OF CONTROLOGIES OF CONTROLOGIES OF CONTROLOGIES OF CONTROLOGIES OF CONTROL OF CONTRO

**CONSTRUCTION MACHINERY** 



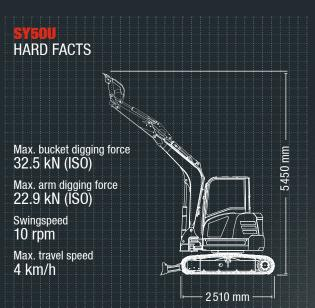
MINI EXCAVATORS

Engine Yanmar 4TNV88C-PSY Rated power 29.1 kW / 2 400 rpm Bucket capacity 0.152 m<sup>3</sup> Operating weight 5 300 kg

# SANY

# For challenging tasks, you need a first-class partner

Quality comes from experience. And from new ideas. This is why we combine these two crucial factors at SANY. This is because we are one of the world's leading producers, having sold more than **320000** excavators in **10 years**. This means that you can always rely on sophisticated products that have been tried and tested in practice. An impressive **5–7%** of our annual turnover is dedicated to research and development.



sy50U

# 320000 EXCAVATORS SOLD IN 10 YEARS

**5–7%** TURNOVER FOR RESEARCH AND DEVELOPMENT

## Quality Changes the World



# LIGHT WEIGHT, HEAVY DUTY

With the SY50U short-tail-swing excavator, you have a specialist at your side that can prove its power especially in confined spaces. It requires little space, so can work and manoeuvre everywhere where conventional machines reach their limits – in places that are difficult to access, directly next to walls and house walls, on construction sites

in busy inner-city areas or on busy roads. You can rely on its responsive, precise control and on the fact that this small machine is ranked at the level of significantly larger machines in its class in terms of speed and power.



## TOP PROPERTIES

#### ECONOMY

# OPERATING COSTS DOWN, PRODUCTIVITY UP

The SY50U is equipped with a particularly effective load-sensing hydraulic system. The piston pumps with a variable flow rate ensure sufficient power to carry out all operations smoothly and safely. The well-balanced combination of speed, power and precise response behaviour guarantees high cost-effectiveness with fuel in every phase: The hydraulic pump always delivers just enough oil as is actually needed.

#### QUALITY

**Robust and durable** – Especially precise, robot-manufactured welded seams guarantee a long service life under the harshest conditions.



#### SAFETY

No compromises – Extensive safety equipment is standard, from rotating warning beacons to lockable protective bonnets and battery disconnection switches.

#### ECONOMY

#### Less is more

Quality that pays for itself in the long term: Low maintenance requirements and long intervals between maintenance. Additionally, all important maintenance points are very easily accessible. This saves on operating costs and increases cost-effectiveness.





#### DIMENSIONS

In the smallest of spaces – The short-tail-swing machine's compact dimensions enable it to manoeuvre masterfully even in the smallest areas of the construction site. This mobility broadens its possible applications and increases productivity.

#### **USER EXPERIENCE**

**Maintenance and service** – The engine bonnet is very easy to open with help from the gas pressure dampers. At the back, the key components for maintenance and service are clearly arranged in the centre. This saves time on routine tasks.

#### **COMPONENTS**

**Power** – The tried-and-tested Yanmar 4TNV88 PSY engine guarantees reliable performance for all tasks, even in harsh working conditions.

#### **ECONOMY**

**Cost-effectiveness as standard** – The smart control system adapts the pump capacity to the available engine power for greater efficiency and reduced fuel consumption.

#### QUALITY

#### Metal panels

Durability and robustness are standard features on all SANY excavators. For example, the panels are made solely of metal. This makes them particularly robust – and if a accident happens during the tough everyday work on a construction site, it can usually be straightened out again quickly.



## EFFICIENCY, COST-EFFECTIVENESS AND USER EXPERIENCE

#### USER EXPERIENCE

# A FOCUS ON THE OPERATOR

The productivity of an excavator is largely dependent on whether the driver can work for long periods in a focused manner. This is why the SY50U is fitted with a particularly roomy driver's cab with the highest level of comfort. The operator can sit comfortably in the ergonomic driver's seat. The height of the armrests can be adapted for fatigue-free working. Despite the compact design, there is also enough room in the footwell – if required, the pedals can be folded away to create more space. The driver has the best possible view of everything from the cab. The quiet-running engine, together with the sound- and vibration-damping design, minimises noise and vibrations.



#### USER EXPERIENCE For a full view

You have everything in view with the large, central display, which shows all important data and values clearly and well arranged. In addition to the basic information, gear selection or attachment device can also be set here. The next planned maintenance is also stored in the menu.





Machines that are quick and easy to maintain save time and money day-to-day on the construction site. The SANY SY50U provides easy access to all points necessary for checking and maintenance work straight from the ground. This means that planned maintenance can be carried out quickly from groundlevel, which increases the machine's availability and service life and ensures that both the operators and the equipment are reliably protected in the long term.

#### SY50U

## Our highlights – the added benefits SANY offers you:

- Short-tail-swing machine with compact dimensions
- 2 proportional auxiliary control circuit via joystick operation as standard
- Efficient, powerful load-sensing hydraulic system
- Clear instruments and a large, high-resolution colour display
- + Automatic speed setting
- + Air conditioning system
- ROPS and FOPS-certified driver's cab for safety in operation



# MORE LIGHT, MORE VISIBILITY, MORE SAFETY

With the SY50U, you can always see what you're working on, even in poor visibility. The powerful LED light's guarantee that the work area is optimally illuminated. Their energy usage is pleasingly low, ensuring that the battery has a long service life. Furthermore, the headlights require almost no maintenance, which saves time and repair costs.

#### DIMENSIONS Quick look round the back

Excavation operations next to obstacles? No problem for the SANY SY50U. With the compact short-tail-swing excavator, you can enjoy the highest degree of manoeuvrability, as well as unlimited rotation.



#### SAFETY Optimum panoramic view

The large windows and sophisticated cab design ensure that the driver has the best possible view of the area around the vehicle. The 360° panoramic view allows exceptional safety levels in the working area.

## TECHNICAL SPECIFICATIONS

#### ENGINE

Model	Yanmar 4TNV88C-PSY
Туре	Water-cooled, 4 cylinder, with commonrail and DPF
Exhaust emissions	Stage V
Rated power	29.1 kW / 2 400 rpm
Max. torque	144.9 Nm / 1 500 rpm
Displacement	2 190 ccm
Batteries	1 × 12 V / 120 Ah

#### HYDRAULIC SYSTEM

Mainpump	Variable displacement axial piston pump
Max. oilflow	138.6 I/min
Travelmotor	Variable displacement axial piston motor
Swingmotor	Axial piston motor
Max. oilflow (AUX 1)	70 l/min
Max. oilflow (AUX 2)	45 l/min

#### SERVICE REFILL CAPACITIES

Fuel tank	781
Engine coolant	4.2 l
Engine oil	7.4
Drive (per side)	0.9 l
Hydraulicsystem	801
Hydraulic oil tank	52

#### PERFORMANCE

Swingspeed	10 rpm
Max. travel speed	High 4 km/h, slow 2.7 km/h
Max. travel force	40.7 kN
Gradeability	30°
Bucket capacity	0.152 m <sup>3</sup>
Groundpressure	0.32 kg/cm <sup>2</sup>
Bucket digging force ISO	32.5 kN
Arm digging force ISO	22.9 kN

#### **OPERATING WEIGHT**

<u>SY50U\*</u>

5300 kg

\* Includes 75 kg (165 lb) operator and full fuel tank and excludes bucket.

#### UNDER AND UPPER STRUCTURE

Boom length	2700 mm
Arm length	1 500 mm
Bottomrollers	4
Toprollers	1
Rotation device	Planetary gear reducer driven by an axial piston motor, automatic hydraulic released slewing brake

#### **RELIEF VALVE SETTINGS**

Implement circuit	245 bar	
Swing circuit	191 bar	
Travle circuit	245 bar	
Pilot pressure	35 bar	

#### LIFTING CAPACITIES OF LOWER DOZER BLADE

14	Radius					Diggin	g reach				
		2.0 m	/ 6.6 ft	3.0 m	/ 9.8 ft	4.0 m /	/ 13.1 ft	5.0 m /	′ 16.4 ft	Мах	imal
Load po height	int	∍		⋺		∍–€		⋺		⋺	
4.0 m	kg									1085	845
13.1 ft	lb									2387	1859
3.0 m	kg					1050	815			1050	655
9.8 ft	lb					2310	1793			2310	1 4 4 1
2.0 m	kg			1545	1 190	1 190	790			1055	580
6.6 ft	lb			3399	2618	2618	1738			2321	1276
1.0 m	kg			2020	1 1 1 0	1365	760	1080	560	1075	555
3.3 ft	lb			4444	2442	3003	1672	2376	1232	2365	1 2 2 1
Ground	kg			2165	1075	1445	735			1 100	575
line	lb			4763	2365	3179	1617			2420	1 265
-1.0 m	kg	2735	2000	1975	1075	1 325	735			1 110	655
- 3.3 ft	lb	6017	4400	4345	2365	2915	1617			2442	1 4 4 1
-2.0 m	kg	2135	2050	1370	1 100					1040	905
-6.6 ft	lb	4697	4510	3014	2420					2288	1991

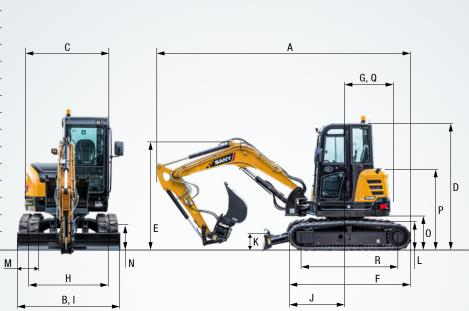
#### LIFTING CAPACITIES OF UPPER DOZER BLADE

	Radius					Digging reach					
	٢_	2.0 m	/ 6.6 ft	3.0 m	/ 9.8 ft	4.0 m	/ 13.1 ft	5.0 m /	′ 16.4 ft	Мах	imal
Load po height	int	∍		⊃⊷∄		∍		⋺		⋺	5
4.0 m	kg									1 0 2 5	845
13.1 ft	lb									2255	1859
3.0 m	kg					985	815			790	655
9.8 ft	lb					2167	1793			1738	1 4 4 1
2.0 m	kg			1 4 8 5	1 190	960	790			700	580
6.6 ft	lb			3267	2618	2112	1738			1540	1276
1.0 m	kg			1400	1 110	925	760	680	560	675	555
3.3 ft	lb			3080	2442	2035	1672	1496	1232	1 4 8 5	1221
Ground	kg			1360	1075	905	735			700	575
line	lb			2992	2365	1991	1617			1540	1265
- 1.0 m	kg	2735	2000	1355	1075	900	735			800	655
- 3.3 ft	lb	6017	4400	2981	2365	1980	1617			1760	1 4 4 1
-2.0 m	kg	2135	2050	1370	1 100					1040	905
-6.6 ft	lb	4697	4510	3014	2420					2288	1991

**SY50U** 


#### DIMENSIONS (TRANSPORT)


Α	Transport length	5390 mm
В	Transport width	1960 mm
С	Upperstructure carriage	1760 mm
D	Height over cabin/ROPS	2630 mm
Е	Height of Boom – transport	2060 mm
F	Overall length of crawler	2510 mm
G	Tail length	980 mm
Н	Track gauge	1 560 mm
Ι	Undercarriage width (blade)	1960 mm
J	Horizontal distance to blade	1790 mm
Κ	Blade height	340 mm
L	Track height	610 mm
Μ	Track pads width	400 mm
Ν	Min. ground clearance	325 mm
0	Counterweigth clearance	675 mm
Ρ	Engine cover height	1660 mm
Q	Tail swing radius	980 mm
R	Center distance of tumblers	1 970 mm
_		



#### WORKING AREA

А	Max. digging reach	5880 mm
В	Max. digging depth	3420 mm
С	Max. digging height	5450 mm
D	Max. dumping height	3805 mm
Е	Min. dumping height	1 410 mm
F	Max. vertical digging depth	2460 mm
G	Overall height over arm by min. swing radius	4155 mm
Н	Arm head distance with work	
	equipment retracted as far as possible	1690 mm
I	Swing radius by max. boomswing (L)	2260 mm
	Swing radius by max. boomswing (R)	2080 mm
	Min. swing radius	2520 mm
J	Max. clearance when blade up	420 mm
Κ	Max. depth of blade down	405 mm
L	Offset boom (L)	745 mm
	Offset boom (R)	710 mm
	Max. boom-swing angle (L)	58°
	Max. boom-swing angle (R)	54°





## EQUIPMENT

**SY50U** 

# The SY50U – great results and great equipment

The SY50U ex-works is an all-rounder and perfectly equipped for a range of applications. Optional extra equipment and attachment devices are available to increase its flexibility even more.

#### **OPERATORS COMFORT / CAB**

Manual air condition system       •         Radio and speaker       •         Armrests (adjustable)       •         12v outlets       •         Wiper       •         Sprayer f. wiper       •	
Armrests (adjustable)  12v outlets  Wiper	
12v outlets   Wiper	
Wiper •	
Spraver f winer	
AUX 1 on Joystick	
AUX 2 on Joystick	
8 stored hydraulic settings for attachments •	
Removable front-window •	

#### SAFETY

Battery master switch	•
Travel Alarm	•
Warning beacon	•
Lockable hoods	•

#### WORKING EQUIPMENT

Boom and arm load holding valves with overload indicator	•
Double acting circuit for hydraulic quick coupler with piping	•
Hammer & Shear line proportional on Joystick with piping	•
Rotation line proportional on Joystick with piping	•
Flow adjustment for attachments	•
Dozer blade	•
Cylinder guardes – boom	•

#### **WORKING LIGHTS**

Lights – front (LED)	•
Lights – boom (LED)	•

#### UNDERCARRIAGE

Rubber tracks	•
Steel tracks	•
Holes/loops for fixing	•
Cylinder guardes – dozer blade	•

#### ENGINE

Auto idle	•
Diesel filter	•
DPF	•
Airfilter	•

#### HYDRAULIC SYSTEM

Swing brake	•	
2 speed travel		
Hydr. Pre-pressure operating joysticks	•	
Piping for additional hydraulic function AUX 1	•	
Piping for additional hydraulic function AUX 2	•	
Mainfilter	•	

Standard equipment 
 Special option

The standard and special options differ depending on the country in which the mini excavator is delivered. If you have any questions, please contact your dealer directly.

# Parts supply – quick and reliable

With the purchase of a SANY mini excavator you have made an investment in the future. Fast availability of spare parts is your guarantee of minimal downtimes and failure times.



### SANY SERVICE

# A SERVICE YOU CAN RELY ON

Just as we do with our excavators, we also demand high quality and reliability of our service products. This underlines our equipment's performance in terms of their durability and their excellent price-performance ratio. After all, maintenance is crucial

ريجها

for efficiency, cost-effectiveness and safety. Your SANY dealer is happy to help you with a comprehensive range of services to ensure that your machine continues operating efficiently in the long term.

# SANY – flexible, fast and always there for you

Rapid assistance, tailored advice and a reliable supply of original parts – that is what we mean by a premium service.



#### The added benefits SANY offers you:

- Experienced dealer network throughout England, Wales, Northern Ireland and Ireland
- + Direct sales and support route in Scotland
- Dedicated SANY team based in the UK to support you and your product
- UK office and parts warehouse to ensure SANY excavators are fully supported

\* To locate your nearest dealer, visit https://www.sanyuk.com.

#### Detailed information in black and white

Handbooks and documents are available for all SANY mini excavators, and these can help you with operation, maintenance, servicing and repairs. These include operating and maintenance instructions and technical specifications.

## HIGHLIGHTS **SY50U**

# PERFECT COMBINATION OF COMPACTNESS + AND POWER

The SANY SY50U really is a powerful little machine. Its compact design means it is at home on urban construction sites, as well as anywhere with areas that are particularly small. Its power and versatility therefore ensure productivity.

#### **ROBUST AND DURABLE**

All components are designed to withstand high stress. The workmanship of the materials is also especially **high-quality** – almost all the **welded seams are perfectly executed by welding robots**.

#### IN THE SMALLEST OF SPACES

The **robust swivel bracket** is the most important aspect for all tasks. It enables the machine to achieve its exceptionally **compact mobility**.

#### MAINTENANCE AND SERVICE

Thanks to the engine bonnet supported by gas pressure dampers and the central, clear arrangement of the key components, usual routine checks and work on the machine can be carried out quickly and easily.

#### **NO COMPROMISES**

Daily operations on the construction site make high demands on both operators and machines. **Excellent safety components** are therefore always included, such as the **stable cylinder covers**.

#### POWER

The **powerful Yanmar 4TNV88 PSY engine** means that this mini excavator is also perfectly suited to "maxi" tasks.

#### COST-EFFECTIVENESS AS STANDARD

In conjunction with the electronic fuel injection, the autothrottle function adjusts the engine speed to the power required. This means that the smart hydraulic system reduces the fuel consumption, engine wear and exhaust emissions. This is positively reflected in its cost-effectiveness and low life cycle costs.

#### **TECHNICAL HIGHLIGHTS**

Engine	Yanmar 4TNV88C-PSY
Rated power	29.1 kW / 2400 rpm
Max. torque	144.9 Nm / 1 500 rpm
Max. travel speed	4 km/h
Swingspeed	10 rpm
Mainpump	Variable displ. axial piston pump
Max. oilflow	138.6 I/min

Not all products are available in all markets. As part of our continuous improvement process, we reserve the right to modify specifications and designs without giving prior notice. The figures may contain additional options.



SANY HEAVY MACHINERY (UK) LTD info@sanyuk.com www.sanyuk.com